
TILE

AMERICA



Oh!Take. Master of Brazilian architecture, Ruy Ohtake always took us to surprising experiences. Going beyond limits, a constant in his creative process, Ruy challenged the possibilities of material and brought out what was unusual. The concrete and the color. Boldness and genius. When it all was said and done, the simplicity and elegance of the work envelops and enchanted us. Here, the work is on the surface. Colors that are timeless and smooth, however remarkable for the strength of their scale, reveal a new path to the design. The master presents us with alternatives to what is obvious, what is gray, and what is uncommon.

Oh!Take Mountain | V2



63x63 NAT RECT | #203267E * 48x48 NAT RECT | #200330E * 24x48 NAT RECT | #201990E 12x24 NAT BOLD | #79965ET

Single Bullnose 3x12 NAT BN #79999ET

Oh!Take Forest | V2





63x63 NAT RECT | #203265E * 48x48 NAT RECT | #200326E * 24x48 NAT RECT | #201989E 12x24 NAT BOLD | #79964ET

Single Bullnose 3x12 NAT BN #79998ET

Oh!Take Home| V2



63x63 NAT RECT | #203263E * 48x48 NAT RECT | #200328E * 24x48 NAT RECT | #201984E 12x24 NAT BOLD | #79959ET

Single Bullnose 3x12 NAT BN #79993ET





48x48 NAT RECT | #200685E * 24x48 NAT RECT | #201987E 12x24 NAT BOLD | #79962ET

3x12 NAT BN #79996ET



48x48 NAT RECT | #200688E * 24x48 NAT RECT | #201986E * 12x24 NAT BOLD | #79961ET

Single Bullnose 3x12 NAT BN #79995ET



48x48 NAT RECT | #200686E * 48x48 NAT RECT | #200687E * 24x48 NAT RECT | #201988E * 24x48 NAT RECT | #201985E * 12x24 NAT BOLD | #79963ET

Single Bullnose 3x12 NAT BN #79997ET



12x24 NAT BOLD | #79960ET

Single Bullnose 3x12 NAT BN #79994ET

* SpecialOrder







12x12 NAT TEL #80009E






12x12 NAT TEL #80004ET #80007FT



12x12 NAT TEL



12x12 NAT TEL 12x12 NAT TEL #80006FT #80008FT



12x12 NAT TEL #8005ET

TECH DATA

12x12 NAT TEL #80010ET

©	幸	V	-	٧.	¥	*	X	3	3
Finish	Freeze Resistant	Shade Variation	Color Body	Water Absorption	Stain Resistant	DCOF AcuTest	Chemical Resistant	Breaking Strength	Abrasion Resistance
NAT	Resistant	V2	N/A	≤0.5%	Class A	≥0.42	Class A	≥275lbf	IV

PACKINGINFO

Product Size Inches	Actual Size	THICKNESS MM	LBS/ CARTON	PCS/ CARTON	SF/ CARTON	SF/ PALLET	LBS/ PALLET	CARTON/ PALLET
2x2 Mosaic	11.73×11.73	7.5	35.01	10	9.49	431.78	1,310.71	36
12x24	11.87x23.87	7.5	55.58	9	17.60	563.20	1,823.22	32
24x48	23.56x47.19	10	72.75	2	15.39	492.48	2,378.79	32
48x48	47.19x47.19	10	74.30	1	15.39	646.38	3,170.25	42
63x63	62.93×62.93	6	80.47	1	27.45	686.25	2,061.32	25


For referenceonly.

AREAS OF USAGE

Classification	Reference Category	Suitable	
Interi o Dry	ID	V	
Interi o Wet	IW	V	
Interi o Wet Plus	IW+	√ 2x2	
Exterio Wet	EW		
Oils/Geases	O/G		

FORMATS

GROUTJOINT



Book an Appointment:



